Sizing instructions



Use the Certified Air Delivery performance tables and the following procedure to properly size a Seeley International evaporative cooling unit for your application.

The performance or Cooling Capacity of an evaporative cooler is a function of both the air flow (CFM) and air discharge temperature.

Static pressure, or duct system resistance, also impacts on air delivery and should be considered to correctly size the cooling unit.

1 Determine design Conditions

- Second Secon
- Second Secon
- Inside Dry-Bulb (TI)

2 Determine the design Sensible Heat Load (Btuh)

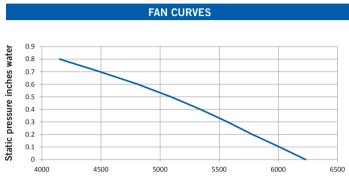
3 Determine the Cooler Leaving Air Temperature (LAT)

LAT = DB - [(DB-WB) EFF]where EFF = 0.87 for Chillcel media

4 Determine the CFM required

CFM=0.925 x Sensible Heat Load (TI -LAT)

5 Determine the cooler(s) required by referring to the air flow charts to the right.



	Industry STD	Motor	Certified Air Delivery (CFM) (static pressure inches water)								
Model#	Rating CFM	H.P	0.0	0.1	0.2	0.3	0.4	0.5	0.6	0.7	0.8
TBS 500	10,000	1.0	6,230	6,010	5,780	5,570	5,340	5,090	4,810	4,490	4,150

Airflow CFM

SUITABLE FOR MOST INDUSTRIES, INCLUDING:

⋈ Warehouses

Storage areas

Repair / maintenance areas

■ Laundries / dry cleaners

■ Institutional facilities

■ Manufacturing plants

■ Agricultural facilities

Sports centers

≈ Farm building – dairy / poultry / stables

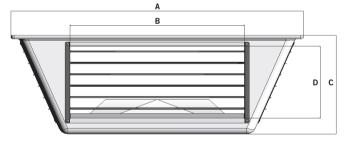


Air diffusers

All plenums are vacuum formed from high strength, low weight **ABS** plastic. The diffuser consists of aluminum airfoil blades, individually adjustable from fully open to closed for maximum directional air control.



Outlets	Free Area ft²	Velocity FPM	Volume CFM	Pressure IWG	Throw Feet	
	5.6	980 5500		5500	0.14	16.5
4		1278	7200	0.2	19.5	
		1476	8200	0.3	23	

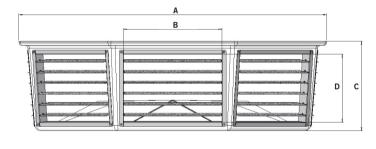


Model#	А	В	С	D
4-sided high capacity commercial air diffuser	34.8	20.7	11.6	9.4

Note: All dimensions are in inches. Drawing shows the actual opening dimensions.

4-sided high capacity commercial air diffuser 8-sided high capacity commercial air diffuser

Wallardetaler Fart 17003230							
Outlets	Free Area ft²	Velocity FPM	Volume CFM	Pressure IWG	Throw Feet		
8 7	980	6990	0.14	16.5			
	7	1278	9090	0.2	19.5		
		1476	10,488	0.3	23		



Model#	A	В	С	D
8-sided high capacity commercial air diffuser	42.7	13.6	12.2	9.4

Note: All dimensions are in inches. Drawing shows the actual opening dimensions.



Seeley International Americas

1202 North 54th Avenue, Building 2 Suite 117, Phoenix AZ 85043 Phone 602 353 8066 Fax 602 353 8070

Email marketing@seeleyinternational.com www.seeleyinternational.com Information in this brochure was correct at the time of preparation. E & OE SAIGLOBAL







TBS Series

World-leading natural cooling technology
















Why is Breezair unique?

25 Years
Corrosion-free
cabinets

Permatuf Corrosion-proof Cabinet

The Breezair cabinet will not corrode or rust.

cases and some space satellite components.
Plus, it's designed to blend with any property.

The UV stabilized structural polymer material is the same type used to make acid baths, battery

10 Years
Structural
components

5 Years
De-lamination
of Chillcel media

3 Years
Pump, motor
& junction box

MAGI@TOUCH

MagIQtouch Controller

The advanced touch screen MagIQtouch Controller offers

cooler comes supplied with a 65' wiring loom and it may

be extended up to a maximum length of 130' (optional)

MagIQtouch Controller, using optional Link Module and

Allows connection to additional coolers and sensor into

the system using RJ 6 way communication cables.

and to operate up to 135 coolers* from a single

wiring loom - no special controllers required!

* Total loom length must be <= 3280'

Optional features

Link Module

Air Sensor

Air Sensor is a remote

temperature and humidity

Controller in a convenient location (e.g. control room), while still sensing air from the

sensing module that enables

you to mount the MagIQtouch

intuitive user navigation (including in-built Installation Wizard), making the operating process simple. Each

SEELEY

Technical information



Why Breezair?

For more than four decades, Seeley International's brands have been synonymous with leading-edge technology, innovative design and superior cooling performance, as well as outstanding product reliability and ease of maintenance.

Seeley International's dedication to innovation through the highest standards of research, engineering and manufacture, as well as our commitment to excellence in customer service, all combine to deliver the best possible cooling systems at the best possible price.

Designed and made in Australia to cope with even the harshest conditions, Breezair features a range of benefits exclusive to Seeley International, including:

- ➤ Permatuf, corrosion-proof materials
- □ Injection moulded cabinets and components that will not rust or fade
- ➢ Powerful Tornado® pump
- AQUAflow non-clogging water distribution system
- Intelligent WATERmanager system
- Long life high efficiency Chillcel® pads
- ★ Amazing auto Clean and Dry function
- Now available with the new touch screen MagIQtouch Controller!

The Breezair TBS Series is extremely easy to install and use – lightweight materials and "snap together" assembly make the TBS Series a 'breeze' to install. **Contractors love them!**

NEW Breezair Supercool

Breezair Supercool provides up to an incredible 25% more cooling capacity than the standard range!

Breezair Supercool is now available with the new MaglQtouch Controller – featuring advanced touch screen technology.



The Breezair TBS Series: exclusive world-class features make seasonal maintenance a breeze

Breezair units feature advanced technology and a range of unique and clever design features that combine to achieve the highest cooling performance of any similar cooler.

Axial Fa

The better the fan, the more efficient the system. This super powerful fan is designed to maximize performance and minimize noise. The purpose designed fans are inherently balanced, with aerofoil blades to provide energy efficient, high pressure performance.

Totally Enclosed Motor

Breezair's fan motor is fully enclosed to international standards and excludes any moisture ingress from all sources. The advanced design is rigorously tested and completely reliable.



Chillcel High Efficiency Pads

With strong, long-lasting Chillcel pads maintenance is easy. Chillcel pads are made from organic paper materials, cleverly manufactured into honeycomb panels that have excellent structural and cooling strength. They are easy to clean and replace when necessary. Seeley International has been using Chillcel pads in our products for decades, so they have a proven track record.



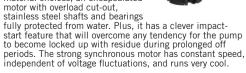
AQUAflov

Breezair's AQUAflow non-clogging water distribution is one of the things that make it unique. The water distributor maximizes cooling efficiency by supplying a continuous and balanced flow of water across the cooling pads. This is different to any other brand of evaporative coolers, which are subject to water flow variations for a number of reasons. Breezair's balanced flow ensures highest evaporation efficiency and maximum cooling.



Tornado Pump

The perfect pump for the job!
The Tornado pump is built to
last. Designed, manufactured and
tested by Seeley International,
the Tornado pump epitomizes
reliability. It features very safe
material choices, an encapsulated
motor with overload cut-out,
stainless steel shafts and bearings
fully protected from water. Plus, it h



AUTOWeatherseal

The AUTOWeatherseal closes the cooler air discharge outlet automatically, thus significantly reducing natural air currents from circulating in and out of the building. The result – a more comfortable and controlled environment.



WATERManager System

The Breezair WATERManager ensures optimum machine life with minimum maintenance by constantly checking water quality. As the water in the cooler evaporates, it leaves behind impurities and salts, which then become deposited on the cooling pads and cause the cooling power to fall. The WATERManager System senses water quality with a probe that sends a signal back to the electronic module, which then ejects some dirty water and allows fresh water to enter.



The cooler drains automatically when it's not in use, preventing algae growth and maintaining a clean cooler.



Digital Smartbox / Control Power Module

A state-of-the-art digital electronic control means optimum performance. The Smartbox digital control module monitors and controls all of the cooler's features to provide ultimate comfort conditions, temperature sensing and water quality supervision – completely safely and reliably. The module also incorporates diagnostic features and memory to aid trouble-shooting and minimize downtime. Several user choice parameters are available to allow you to set up your preferred environment.



Technical Specifications (TBS 500) Airflow Industry standard (cfm) 10,000

Cooling capacity*	0.3 IWG (BTU/hr)	51,700
Power consumption (total)	Watts max	1130
	Current max (amp)	5.5
Power supply	Voltage / Phases / Hz	208-230 / 1 / 60
Controller	Туре	Variable speed
Fan	Туре	Axial
	Voltage / Phases / Hz	208-230 / 1 / 60
Motor	Туре	PSC - variable speed
	Speed max (rpm)	1700
	Rating (Watts)	750
	Current (amp)	5.5
	Capacitor (uF)	30
	Voltage / Phases / Hz	208-230 / 1 / 60
	Overload	Auto reset + 'one shot' fuse
	Enclosure	IP 24
Pump	Туре	Centrifugal
	Motor	Synchronous
	Rating Watts (input)	30
	Flow rate (gal/min)	4.4 @ 3.9 ft head
	Voltage / Phases / Hz	208-230 / 1 / 60
	Overload	Auto reset
	Enclosure rating	IP X4
Cooling pad Chillcel	Size (inches)	20¾ x 33½ x 4¾ x 4 pads
	Pad area (ft²)	19.3
Water	Tank capacity (gal)	6
	Inlet (inches)	1/2" male BSP
Shipping	Dimensions	45¼ x 45¼ x 35½ (H)
	including pallet (inches)	
	Volume (ft³)	42
	Mass (lbs)	150
	Operating (lbs)	198
Connecting duct (raw edged)	Length x width (inches)	21 5/8 x 21 5/8

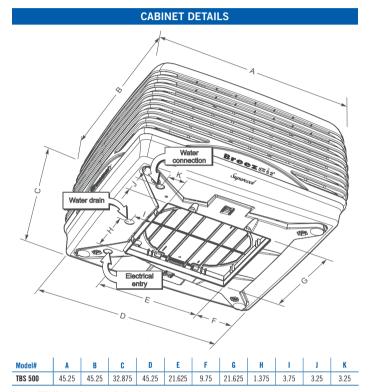
*This cooler has been tested in accordance with the requirements of the California Energy Commission Appliance Efficiency Regulations, Section 1603 and 1604.

Cooler discharge air temperature chart

		Ambient Relative Humidity %								
		10	20	30	40	50	60	70	80	90
.	50	36.6	38.3	39.9	41.5	43.0	44.5	45.9	47.3	48.7
	60	43.3	45.5	47.6	49.6	51.5	53.3	55.1	56.8	58.4
Ambient Dry Bulb Temperature	70	49.8	52.6	55.2	57.6	59.9	62.1	64.2	66.3	68.2
di	80	56.0	59.5	62.7	65.6	68.4	71.0	73.4	75.7	77.9
훁	90	62.1	66.3	70.1	73.6	76.9	79.9	82.6	85.2	87.7
E B	100	68.0	73.1	77.6	81.7	85.4	88.8	91.9	94.8	N/A
튙	110	73.9	79.9	85.2	89.8	94.0	N/A	N/A	N/A	N/A
흩	120	79.7	86.8	92.8	98.0	102.6	N/A	N/A	N/A	N/A
Ā	130	85.5	93.7	100.5	106.3	N/A	N/A	N/A	N/A	N/A

This chart represents approximate air temperatures based on 87% saturation efficiency at sea level. From tests carried out to Australian Standard 2913.

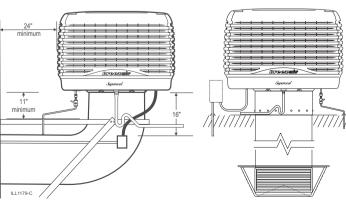
EVAPORATIVE COOLER IN ACCORDANCE WITH I UNIFORM MECHANICAL CI 4RR2



Note: All dimensions are in inches

Typical installation

Drain outlet	1~%" BSP to $%$ " OD Reducer piece designed for push-on use with a flexible hose (3/4" ID) or solid PVC pipe (3/4" ID)
Water inlet	½" BSP to 3/8" Nom or ½" BSP to ¼" compression adapter pieces
Electrical	½" Flexible conduit
Install kit	The kit consists of MaglQtouch wall control, 65' wiring loom, auto drain valve and plumbing fittings (supplied as standard inside cooler).



*Than previous model.